



## Second Verification Workshop CBRFC, 11/20/08

# Planned science and software activities

James Brown, Julie Demargne, Yuqiong Liu





#### Overview of activities

#### **Enhance verification science & software**

- 1. EVS enhancements
- 2. Extend user-friendly metrics (for forecasters)
- 3. Combining metrics (for more basic users)
- 4. Real-time verification (later today)
- 5. Sampling uncertainty of metrics (C.I.)
- 6. Error decomposition (volume/timing error)

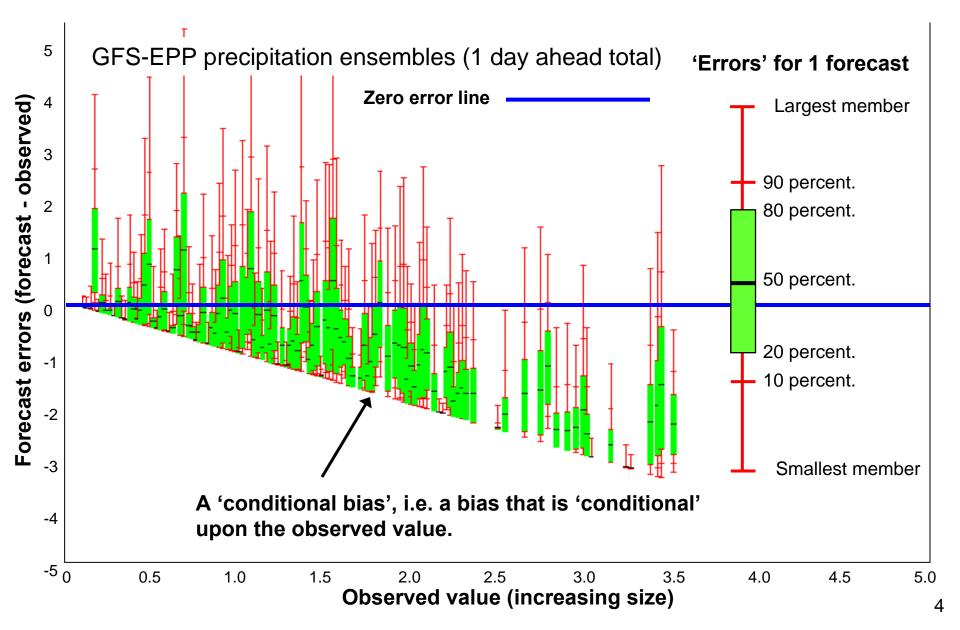




### 1. EVS enhancements

- 1. Support skill calculations
- 2. Improve aggregation of many points
- 3. Summary info. on imported data
- 4. Improved software diagnostics (errors etc.)
- 5. Graphics for sample sizes
- 6. Use-cases in manual
- 7. Store for new science algorithms (e.g. CI)
- 8. Define CHPS/FEWS adapter/workflow for EVS core (GUI still separate)
- 9. Maintain/bug-fix (e.g. MARFC/ABRFC)

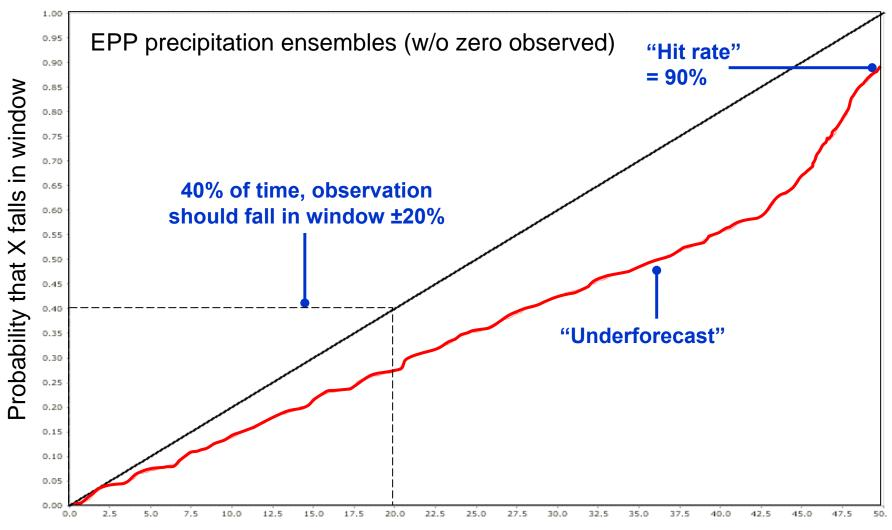
## 2. User friendly metrics







## **Cumulative Talagrand**



Forecast error window (percentile around median)





#### **Discrimination**

#### Need a simple discrimination metric

- ROC/discrimination diagram are complex
- Simpler metric/graphic needed





## 3. Combining metrics

#### Too many metrics for operational work

- As well as simplifying individual metrics, need to condense info. for "basic users".
- Can we develop an expert system (i.e. mimic expert) to classify performance based on several detailed metrics?
- Needs to be user-specific (e.g. threshold)
- Use for screening forecasts. If poor, then forecaster looks at detailed metrics.



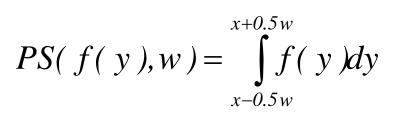


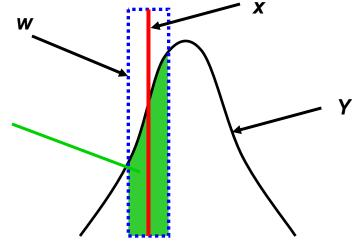
#### **Additional slides**





## Prob. of error (Wilson)

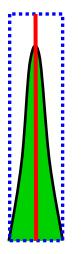




e.g.

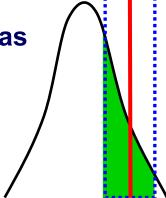
e.g.

100% chance that forecast has error ≤ w



1.0

20% chance that forecast has error ≤ w



0.2





### Mean Capture Rate

